pretaa

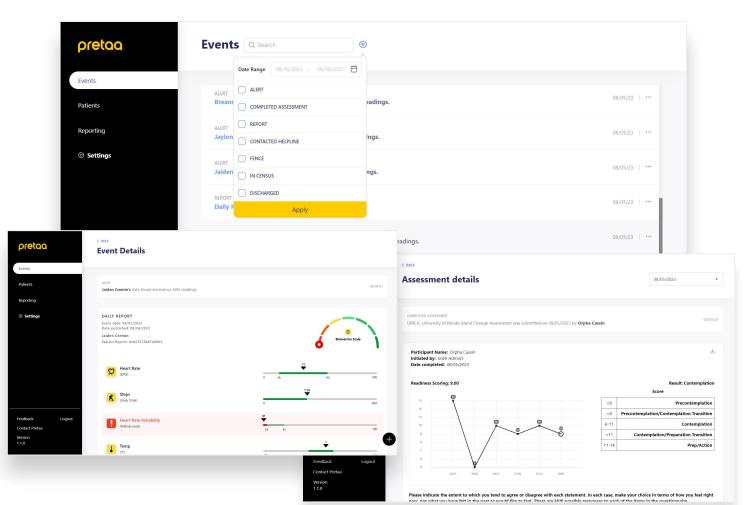
Welcome to Pretaa!

Let's take a look at how we work for you.



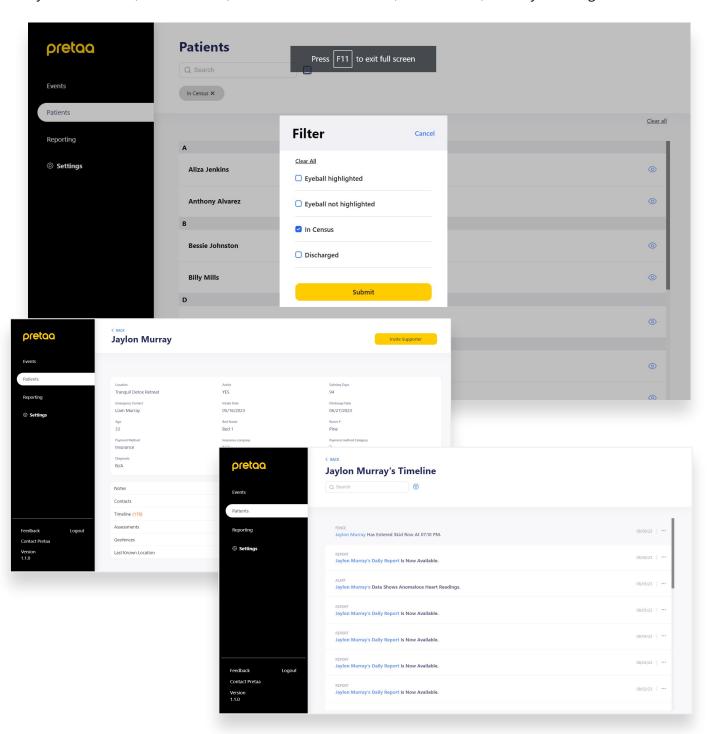
Once you're signed in, you'll begin with Pretaa's Clinician's view on the **Events** tab.

This is where Significant Patient Events are shown such as Daily Reports, Anomalies, and Assessment results Filter as necessary for a specific alert or status. Drill down into the details of the specific event right from here.



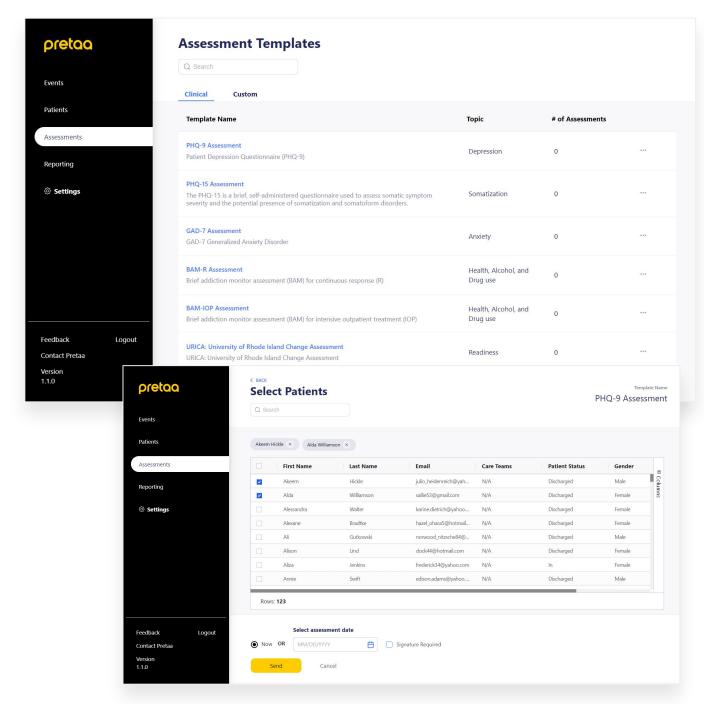


On the **Patient's** tab, you will find everyone you are responsible for and be able to filter and select only those needing review. From there, you can drill down into each patient and view their details, any notes you have added, their contacts, their timeline of all events, assessments, and any related geofences.



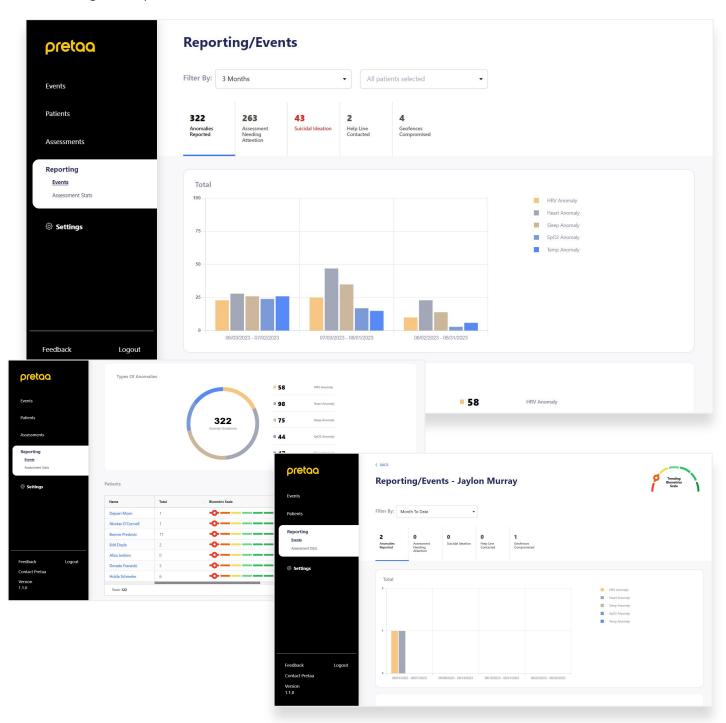


The **Assessments** tab is where you will find the clinically validated assessments. These include the BAM R and IOP, the PHQ-9 and 15, GAD-7, and URICA. These can be set up as a one time event or on a recurring basis, by clicking on the desired assessment, and clicking schedule new. There is also a place to schedule custom assessments that have been created. These can be sent to a single patient or any group of patients.



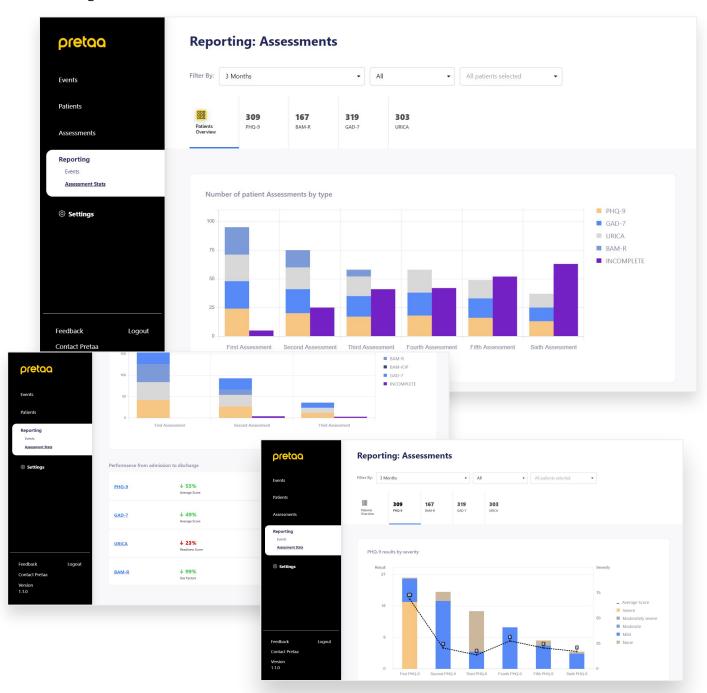


The **Reporting** tab includes the **Events** tab where you can review anomalies reported, assessments needing attention, suicidal ideations, helpline contacts, and geofences compromised. Filters allow for research by time or by patient(s). Individual patient information can also be accessed from this page by clicking on the patient's name.





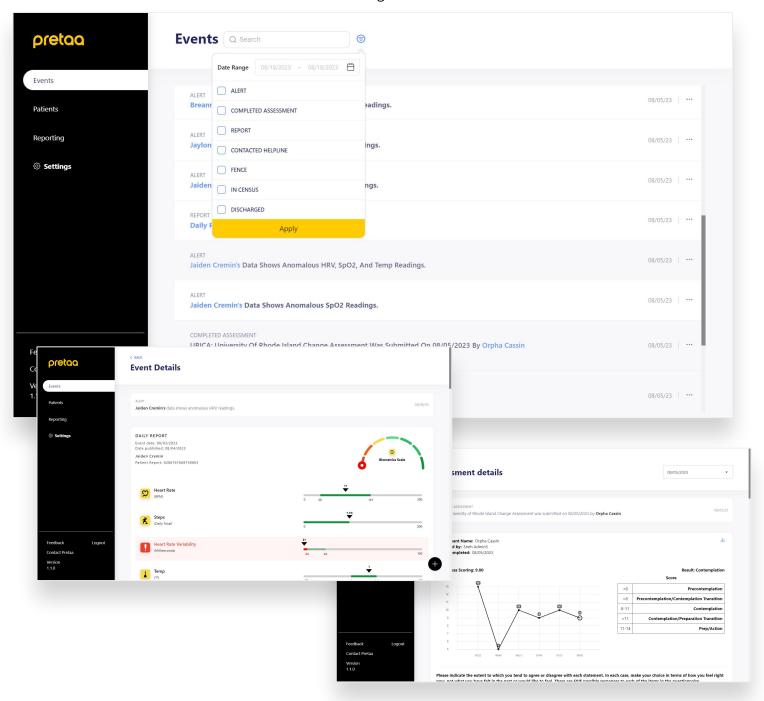
Assessment Stats on the **Reporting** tab will provide statistics from the results of clinically validated assessments that the patients have self-administered. You can view these filtered by time, by patient, or by assessment type. Performance from admission to discharge by type of assessment can also be reviewed here. Results by severity by assessment type can be reviewed in the details by clicking on the desired assessment.





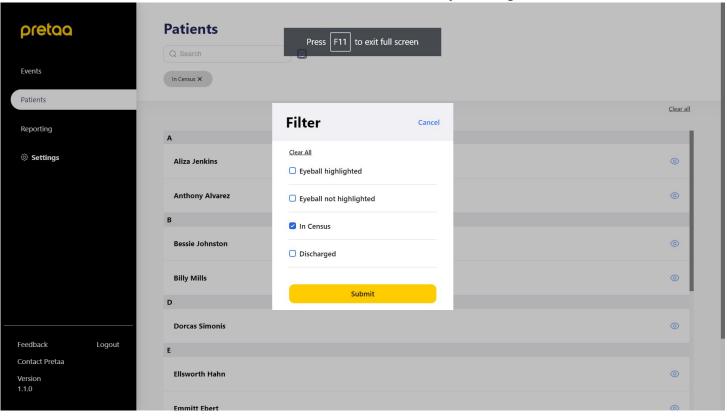
Welcome to Pretaa! Let's take a look at how we work for you.

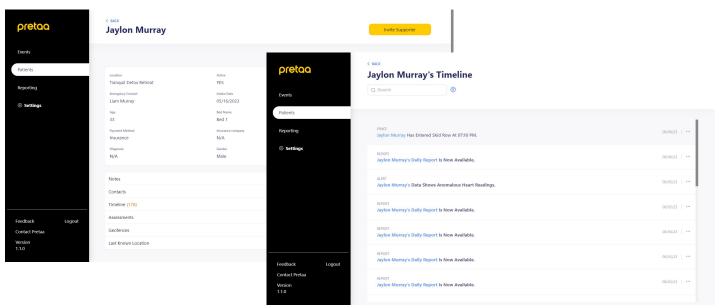
Once you're signed in, you'll begin with Pretaa's Clinician's view on the Events tab. This is where Significant Patient Events are shown such as Daily Reports, Anomalies, and Assessment results Filter as necessary for a specific alert or status. Drill down into the events or assessment results right from here.





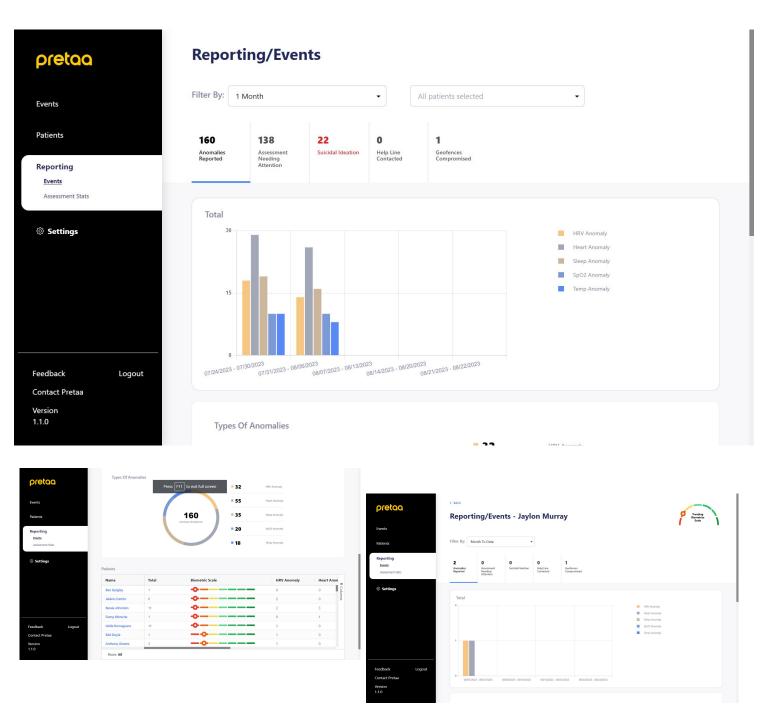
On the Patient's tab, you will find everyone you are responsible for and be able to filter and view only those needing review. From there, you can drill down into each patient and view their details, any notes you have added, their contacts, their timeline of all events, assessments, and any related geofences.





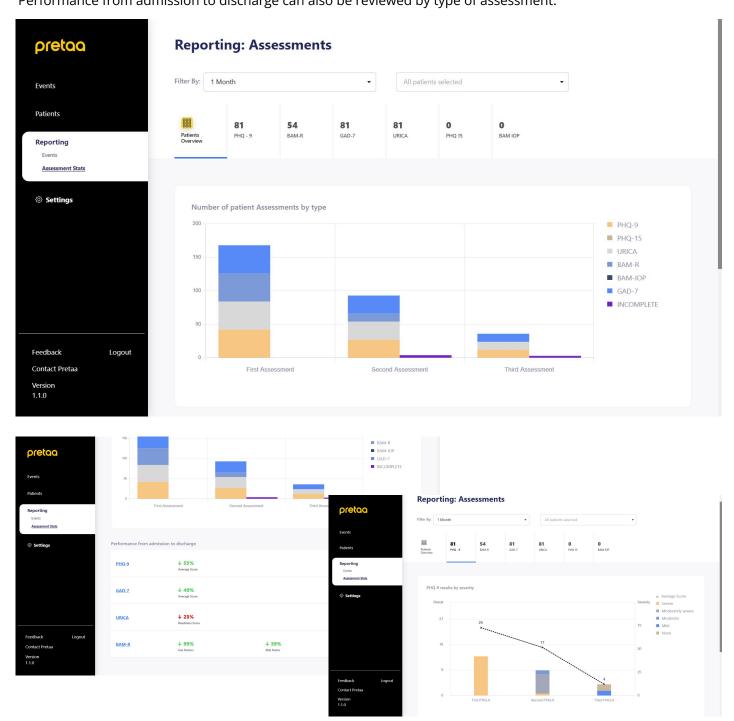
pretaa

The Reporting tab includes the Events tab where you can review anomalies reported, assessments needing attention, suicidal ideations, helpline contacts, and geofences compromised. Filters allow for research by time or by patient(s). Individual patient information can also be accessed from this page by clicking on the patient's name.





Assessment stats on the Reporting tab will provide statistics from the results of clinically validated assessments that the patients have self-administered. These include the BAM R and IOP, the PHQ-9 and 15, GAD-7, and URICA. You can view these filtered by time, by patient, or by assessment type. Performance from admission to discharge can also be reviewed by type of assessment.



Elevate your One-on-One's

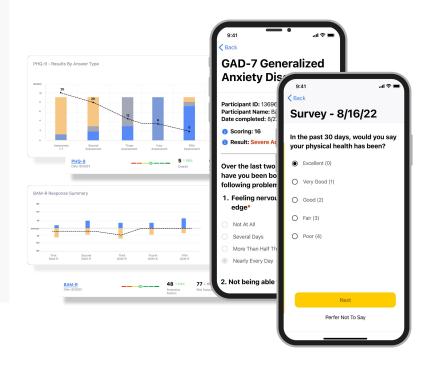
Harnessing Pretaa's capabilities, clinicians can concentrate more on personalized patient care by reducing administrative burden, allowing for more engaging and meaningful one-on-ones.

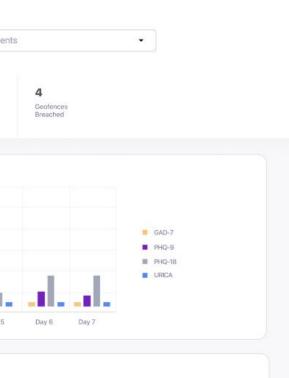
Through real-time biometric data analysis and assessment scoring, Pretaa provides profound insights into patients' health status, empowering clinicians to tailor their interactions to address individual needs and concerns more effectively.

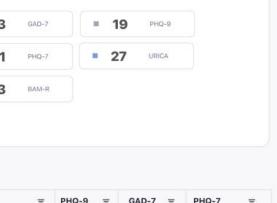
Additionally, Pretaa's proactive alert system enhances one-on-one sessions by identifying potential health risks, ensuring discussions are always relevant, timely, and focused on enhancing patients' recovery journey.

tionizing Patient Care for You

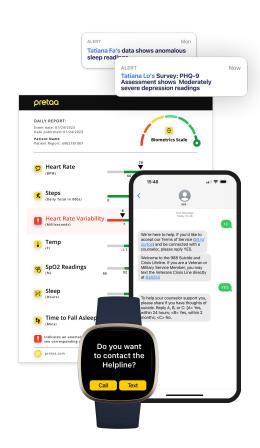
signed to streamline administrative tasks for ans, optimizing your focus on patient care. thnology, Pretaa proactively alerts clinicians tant risk factors, enabling swift intervention







₹	PHQ-9 ≡	GAD-7 ∓	PHQ-7
ius	12	11	37
er	11	23	21
	9	19	27



Finally, You Can Be Proactive not Reactive

Embrace proactive intervention with Pretaa, a sophisticated tool designed specifically for SUD clinicians, delivering alerts about possible crises before they escalate.

Leveraging biometric data, Pretaa accurately tracks parameters like Heart Rate, HR Variability, Skin Temp, SPO2, Steps, and Sleep, instantly notifying you about anomalies from the baseline 'normal'.

Further fortified with the latest in automated scoring technology for clinically validated assessments, Pretaa offers near-real-time alerts for significant risk factors, including suicidality indicators.

With Pretaa, you can shift from being reactive to proactive, enabling you to foresee complications, intervene promptly, and significantly improve patient outcomes.

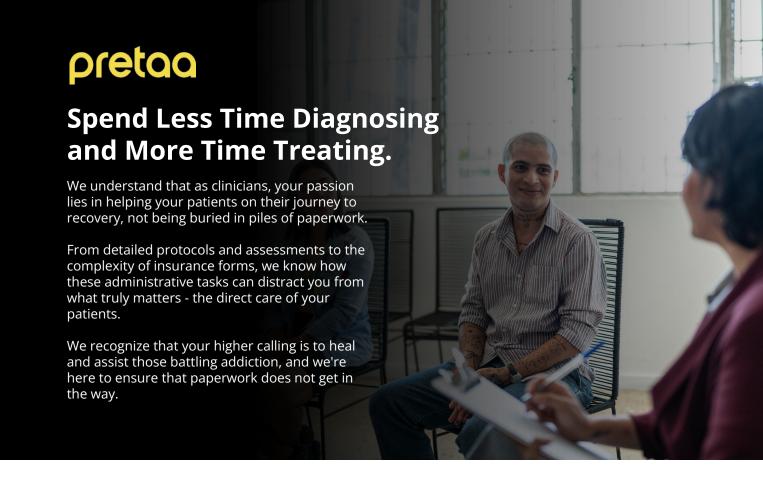
Self-Reporting Assessments Are Actually Self Reported

Pretaa revolutionizes the way SUD clinicians approach assessments by providing a platform for patients to self-administer clinically validated assessments such as BAM, PHQ-9 and URICA.

By leveraging Pretaa, clinicians can now bypass time-consuming EMR data entry during crucial treatment sessions and redirect their focus entirely on patient care and treatment strategies.

This modern, digital approach not only boosts efficiency but also empowers patients, allowing them to actively engage in their diagnostic process, paving the way for more personalized, effective treatment plans.





Manage Your Caseload Smarter Not Harder

Discover the smarter way to manage your caseload with Pretaa's Clinicians Page, where Significant Patient Events and Detailed Reports offer critical insights into your patients' biometric data and clinically validated assessments.

Our platform empowers you to quickly identify trends within your caseload, ensuring you're always ahead in addressing patient needs and can swiftly act on high-risk situations.

By streamlining time management and enhancing focus, Pretaa transforms your valuable clinical hours into high-quality, effective patient care.

